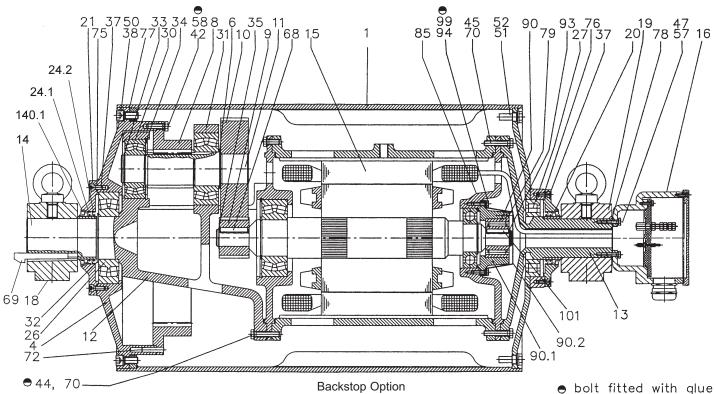


## Motorized Pulley 630M & 630H, Ø 24.80 in. (630 mm)

## Spare parts list and sectional drawings

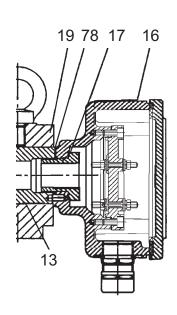
Pos.	Description	Pos.	Description	Pos.	Description
1 4 6 8 9 10 11 12 13 14 15 15.1 16 17 18.1 19 19.1 20.1 21.1 21.2 24.1 24.2 24.3	Shell End housing with geared rim Distance washer (630H) Geared rim Rotor pinion Input wheel Output pinion Gear box including rear shaft Front shaft Rear shaft Stator complete Rotor Terminal box complete Nipple (630M only) Mounting bracket rear side Mtg bracket rear side (lab option) Mounting bracket front side Mtg bracket front side Cover with labyrinth groove Cover ñ rear side Cover with labyrinth groove Rear flange Shaft oil seal outer Shaft oil seal outer (lab option)	24.4 26 27 30 31 32 33 34 35 37 38 42 44 45 51 52 57 58 68 69 70 72 73 75	Shaft oil seal inner (lab option) Bearing Bearing Bearing Bearing Retaining ring Retaining ring Retaining ring Retaining ring Retaining ring Hexagon socket screw Hexagon socket screw Hexagon head screw Hexagon head screw Hexagon head screw Hexagon head screw Gasket Magnetic oil plug Washer Spring washer Key Gib key Waved spring washer Grooved pin Set screw Gasket	76 77 78 79 85 90 90.1 90.2 93 194 99 101 123 130 131 132 133 134 135 136 137 138 139 140.1	Backstop cover Retaining ring Hexagon head screw Spring washer Key Grease nipple Brake shaft Mounting bracket bearing cover Roller bearing Brake shaft seal Brake shaft seal Retaining ring Bolts - bearing cover Spring lock washer Key Retaining ring Key



Omnifit or Loctite

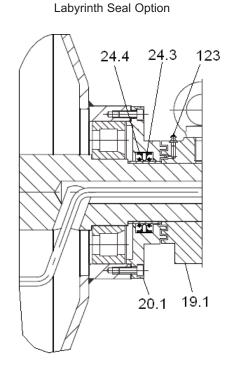


## Motorized Pulley 630M & 630H, Ø 24.80 in. (630 mm) **Sectional drawings**



**Terminal Box** 

(valid for 630M)



External Brake Shaft Option

